

Bernalillo County Commissioner Report

June 30, 2015



Index

	Bernalillo County patient encounters by funding source	Page 3
	Financial assistance to patients by county	4
	UNM Care and UNMCI enrollment and numbers assigned to First Choice	5
	Emergency room data on patients leaving without being seen and average hours from arrival to disposition	6
	Number of FTE's and retention rate for RN, pharmacy, pulmonary, physical therapist and radiology technicians	7
	Quarterly statement of net assets	8
	Quarterly statement of revenues, expenses and changes in net assets	9
A	Number of indigent Bernalillo County resident <i>outpatients</i> broken out by zip code and the cost of care for such patients	10
В	Number of indigent Bernalillo County resident <i>inpatients</i> broken out by zip code and the cost of care for such patients	10
С	Primary Services provided to Bernalillo County residents by primary service type	11
D	Primary reasons for Bernalillo County indigent resident visits	12
Е	Emergency room wait times for Bernalillo County residents	10
F	Total cost of care for Bernalillo County indigent patients broken out by zip code with explanation of methodology used to determine cost	13
G	Number of County residents applying for and approved for financial assistance	14
	UH and BehaviorI Statistics	15
	2014 Revenue by Payor	16
	2014 Mill Levy Expense	17
	2014 Mill Levy Expense by Specialty	18
	2014 Mill Levy Expense - Behavioral Only	19
	Financial Assistance Enrollment Trends	20
	Applications and Payment Plans	21



Encounters - Bernalillo County For the twelve months ended June 30, 2015

Source	Bernalillo County Encounters
Charity Care - Bernalillo County	9,744
EMSA	865
IHS	2,239
Medicaid	250,632
Medicare	158,964
Uninsured	38,845
HMO's & Insurance	161,308
All Other	32,534
Total Encounters	655,131

Native American Encounters

55,478

Encounters - Bernalillo County consist of Inpatients and Outpatients who provided a Bernalillo County zip code during their registration. Categories are based on Primary Payer Code. Native American Encounters are based on race as provided during registration, are not restricted to only Bernalillo County zip codes and could be duplicate of the Bernalillo encounters by payer above.



Financial Assistance to Patients by County* For the twelve months ended June 30, 2015

	Charity Care	Uninsured	Total Uncompensated Care		
County	Cost	Cost	Cost		
Bernalillo	45,954,019	\$ 23,447,468	\$ 69,401,487		
Catron	822	2,354	3,176		
Chaves	60,386	162,857	223,243		
Cibola	130,678	228,780	359,458		
Colfax	1,366	3,508	4,874		
Curry	39,524	101,989	141,513		
De Baca	145	-	145		
Dona Ana	65,916	793,887	859,803		
Eddy	149,086	216,401	365,487		
Grant	166	12,742	12,908		
Guadalupe	4,326	5,605	9,931		
Harding	-	-	-		
Hidalgo	541	-	541		
Lea	11,670	55,248	66,918		
Lincoln	4,171	65,581	69,753		
Los Alamos	399	3,009	3,408		
Luna	2,014	18,151	20,165		
Mc Kinley	81,420	498,113	579,533		
Mora	-	18,183	18,183		
Otero	25,031	178,599	203,630		
Quay	3,414	7,305	10,719		
Rio Arriba	38,016	268,725	306,741		
Roosevelt	-	124,205	124,205		
San Juan	102,282	266,152	368,434		
San Miguel	1,086	75,263	76,349		
Sandoval	195,712	2,284,349	2,480,061		
Santa Fe	160,889	1,099,981	1,260,870		
Sierra	10,277	140,065	150,342		
Socorro	23,522	161,222	184,744		
Taos	259,033	202,632	461,665		
Torrance	43,487	320,557	364,044		
Union	2,461	1,238	3,700		
Valencia	796,939	2,160,662	2,957,601		
Out Of State	-	3,451,550	3,451,550		
Grand Total	\$ 48,168,798	\$ 36,376,380	\$ 84,545,179		

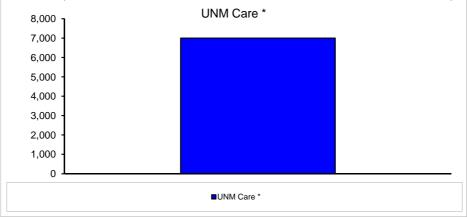
* Based on collection

Total Uncompensated Care Cost: Cost of care for UNM Hospitals is the actual cost of providing care - salary, benefits, supplies, drugs, blood, organs, utilities, depreciation, contracts, services.



UNM Care As of June 2015

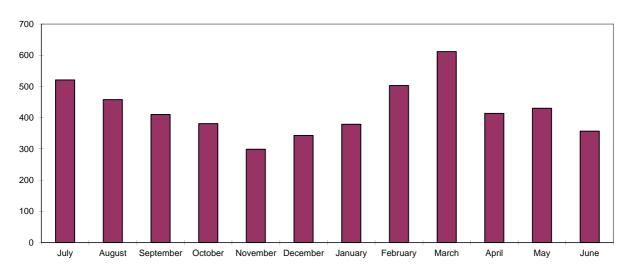
Category	Enrollment
UNM Care *	7,002



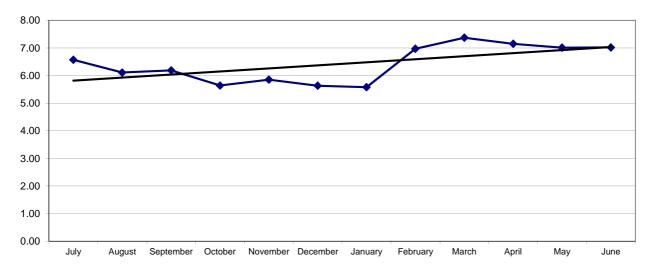
* UNM Care includes 177 Native American Enrollees as of 6/30/2015.



Emergency Services For the Twelve months ending June 30, 2015



Patients left without being seen



Average Hours from Arrival to Disposition



Number of FTE's and Retention Report For the twelve months ended June 30, 2015

Category	Number of FTE's as of June 2014	Number of FTE's as of June 2015	Hires Headcount	Terms Headcount	Rolling Retention Rate
RN's	1,867	1,867	244	271	85.52%
Pharmacy	167	186	28	34	82.34%
Pulmonary	71	78	3	4	94.92%
Physical Therapists	48	57	7	4	92.79%
Radiology Techs	140	144	14	13	91.05%

NOTE: The number of FTE's for selected categories is listed above; however, it should be noted that the retention rate is calculated using the hires and terms for each respective category.

UNM HOSPITALS

Statements of Net Assets

June 30, 2015 and June 30, 2014

		June2015	
Assets		Unaudited	June 2014
(In Thousands)			
Current assets:			
Cash and cash equivalents	\$	146,491	106,311
Marketable securities		34,558	34,329
Receivables:			
Patient, net		134,264	99,351
University of New Mexico		780	1,718
Estimated third-party payor settlements		37,259	36,012
Bernalillo County treasurer		1,668	1,547
Other	_	21,378	21,004
Total current assets	_	376,398	300,272
Noncurrent assets:			
Assets whose use is limited:		15.072	12 101
Held by trustee By UNM Hospital Clinical Operations Board		15,072 21,453	43,494 21,113
Capital assets, net		239,294	247,860
Total assets		652,217	612,739
		002,217	012,700
Liabilities			
Current liabilities:			
Accounts payable		49,723	36,761
Payable to University of New Mexico		71,056	21,786
Estimated third-party payor settlements		34,795	29,684
Interest payable bonds		427	3,908
Other accrued liabilities Total current liabilities	_	<u>46,696</u> 202,697	<u>46,173</u> 138,312
Bonds payable	_	115,000	160,345
Total liabilities		317,697	298,657
	_	017,007	200,007
Net Assets			
Restricted for expendable grants, bequests, and contributions		14,980	14,242
Restricted for trust indenture and debt agreement		14,347	29,981
Unrestricted Total net assets		180,899	168,830
Assets invested in capital		124,294	101,028
Total net assets	\$	334,520	\$ 314,081
	*=	001,020	• 011,001

UNM HOSPITALS

Statements of Revenues, Expenses, and Changes in Net Assets

For the twelve months ended June 30, 2015

		June 2015	
(In Thousands)	_	Unaudited	June 2014
Operating revenues:			
Net patient service	\$	911,755	709,438
Other		26,407	22,152
Total operating revenues		938,162	731,590
Operating expenses:			
Employee Compensation and Benefits		431,160	408,780
Medical services		164,259	141,146
Medical supplies		141,718	134,572
Occupancy/Equipment/Depreciation		90,316	83,018
Purchased services		54,717	49,978
Other		22,598	18,774
Total operating expenses		904,768	836,268
Operating loss		33,394	(104,678)
Nonoperating revenues (expenses):			
Bernalillo County Mill Levy		93,249	92,020
State appropriation		12,526	12,551
Investment income (dividends, gains and losses)		15,908	40,688
Interest Expense		(6,868)	(7,566)
Other Expense		(131,168)	(27,645)
Land and Permanent Fund		820	878
Bequests and contributions		2,578	2,755
Net nonoperating revenues		(12,955)	113,681
Increase in net assets		20,439	9,003
Net assets, beginning of year		314,081	305,078
Net assets, end of year	\$	334,520	314,081



Financial Assistance to Bernalillo County Patients by Zip Code For the twelve months ended June 30, 2015

- A Number of Indigent Bernalillo County resident outpatients by zip code and cost of care
- B Number of Indigent Bernalillo County resident inpatients by zip code and cost of care

F - Total cost of care for Bernalillo County indigent patients by zip code with cost methodology

		Inpatient Charity		Outpatient		Total Patient
Bernalillo County	Inpatient	Care and	Outpatient	Charity Care and	Total Patient	Charity Care and
Zip	Count	Unisured Cost	Count	Unisured Cost	Count	Unisured Cost
87008	3	\$ 8,658	121	\$ 21.741	124	\$ 30,399
87022	13	φ 0,000 47,301	472	78,374	485	125,676
87047	12	230,066	314	87,931	326	317,998
87059	32	149,494	982	234,641	1,014	384,134
87101	3	4,887	73	22,575	76	27,462
87102	252	1,800,989	6,819	2,299,845	7,071	4,100,834
87103	9	54,203	119	27,110	128	81,313
87104	80	292,831	2.887	682,536	2.967	975,367
87105	614	4,075,234	19,774	5,427,488	20,388	9,502,722
87106	220	2,278,854	5,371	1,780,063	5,591	4,058,917
87107	224	1,453,100	6,854	1,899,806	7,078	3,352,906
87108	452	2,744,294	13,716	4,112,083	14,168	6,856,378
87109	215	1,122,027	5,464	1,384,025	5,679	2,506,053
87110	229	2,007,964	6,486	1,964,243	6,715	3,972,207
87111	135	645,827	4,929	1,843,284	5,064	2,489,111
87112	240	1,134,495	6,858	1,749,604	7,098	2,884,099
87113	65	1,102,601	1,763	2,724,043	1,828	3,826,644
87114	169	1,441,026	5,168	1,309,314	5,337	2,750,341
87115	1	21,688	6	4,419	7	26,107
87116	6	19,290	89	34,566	95	53,856
87117	1	81	6	637	7	717
87119	4	13,898	43	6,907	47	20,804
87120	200	1,203,016	6,369	1,611,099	6,569	2,814,115
87121	671	3,978,596	22,553	7,230,099	23,224	11,208,694
87122	19	192,765	609	238,538	628	431,304
87123	273	2,052,195	10,183	2,781,894	10,456	4,834,089
87125	23	277,548	439	166,122	462	443,670
87131	2	5,445	40	10,733	42	16,177
87151	9	96,736	78	46,546	87	143,282
87153	1	1,398	11	775	12	2,173
87154	-	-	152	41,184	152	41,184
87158	-	-	-	-	-	-
87176	7	58,268	297	47,574	304	105,842
87181	1	43,275	119	86,289	120	129,564
87184	3	19,368	113	25,290	116	44,658
87185	1	29	2	-	3	29
87187	-	-	20	1,980	20	1,980
87190	3	437,224	115	25,712	118	462,936
87191	4	1,907	120	26,011	124	27,918
87192	1	29	192	13,172	193	13,201
87193	6 2	41,868	170 144	32,758	176 146	74,626
87194	2	30		21,139	-	21,168
87195	-	7,570	420 142	80,663	427	88,234
87196 87197		- 1 705	142	10,934 33.652	142 163	10,934
	3 5	1,735	160 255	/	163 260	35,387
87198 87199	5	2,325 1,658	255	56,959	260	59,284 46,994
01199	5	,	_	45,337	280	40,994
Grand Total	4,225	\$ 29,071,793	131,292	\$ 40,329,694	135,517	\$ 69,401,487



Count <th< th=""><th></th><th></th><th colspan="2">Emergency</th><th></th><th></th><th></th><th></th><th></th><th></th><th></th></th<>			Emergency									
	Bernalillo	Cancer	Medicine	Pediatrics	Surgery	Medicine	Neurology	OBGYN	Orthopedics	Psychiatry	Other	Total
87022 96 223 44 20 400 20 6 9 466 11 486 87069 143 645 1 58 47 65 12 35 91 17 1.014 87101 1 46 -2 2 4 5 4 4 8 2 76 87102 501 3.725 17 424 402 406 33 113 1.005 141 7071 87104 159 1.657 7 162 162 197 115 53 337 48 2.967 87106 3.38 2.860 10 226 372 301 220 114 888 102 75.579 87109 241 3.269 13 328 341 479 233 39 151 5.676 87111 59 2.611 12 2.87 317 39 39												
87047 48 180 - 16 10 21 7 9 29 6 326 87059 143 545 1 55 47 65 12 35 91 17 1.04 87102 501 3.725 17 424 402 406 337 113 1.005 141 7.07 13 128 87104 159 1.857 7 182 182 197 115 53 337 48 2.865 87106 1.455 9.899 57 1.135 883 1.042 996 365 1.896 405 15.223 87107 461 4.007 10 437 379 483 308 102 773 138 7.078 87109 241 3.272 12 335 241 479 213 442 854 102 5.074 87111 13.64 4.13 32												
				4		-						
87101 1 46 - 2 4 5 4 4 6 2 7 87103 2 74 1 3 111 100 6 1 17 3 128 87104 159 1.657 7 182 162 197 115 53 387 48 2.967 87106 1.455 9.969 57 1.135 883 1.042 996 365 1.896 405 18.2967 87106 3.482 2.960 10 256 372 3.01 260 1141 888 102 55.51 87106 741 3.022 12 315 297 398 152 56.93 117 56.76 87110 394 3.849 13 328 341 479 213 142 656 6.77 1 1 1 4 122 7.07 87114 500 <td< td=""><td></td><td></td><td></td><td>- 1</td><td></td><td></td><td></td><td></td><td></td><td></td><td></td><td></td></td<>				- 1								
				1						-		
		-		17								
											-	
$ \begin{vmatrix} 87107 \\ 87108 \\ 87109 \\ 7718 \\ 87109 \\ 7718 \\ 87109 \\ 7718 \\ 87109 \\ 7718 \\ 87109 \\ 7718 \\ 87110 \\ 7718 \\ 771$												
$ \left \begin{array}{cccccccccccccccccccccccccccccccccccc$												
$ \begin{array}{ c c c c c c c c c c c c c c c c c c c$												
$ \begin{array}{ c c c c c c c c c c c c c c c c c c c$												
$ \begin{array}{ c c c c c c c c c c c c c c c c c c c$												
$ \begin{array}{ c c c c c c c c c c c c c c c c c c c$		-										
87115 <td></td>												
87116357-56711114195 87117 -2015411-1 </td <td></td> <td>-</td> <td></td> <td></td> <td></td> <td></td> <td></td> <td>-</td> <td></td> <td></td> <td>-</td> <td></td>		-						-			-	
$ \begin{array}{ c c c c c c c c c c c c c c c c c c c$		3		-	5	6	7	1			1	
$ \begin{array}{ c c c c c c c c c c c c c c c c c c c$				-			-		-		-	
$ \begin{array}{ c c c c c c c c c c c c c c c c c c c$		-		1			11			4	1	
$ \begin{array}{ c c c c c c c c c c c c c c c c c c c$		370							127			
$ \begin{array}{ c c c c c c c c c c c c c c c c c c c$												
$ \begin{array}{ c c c c c c c c c c c c c c c c c c c$				-								
$ \begin{array}{ c c c c c c c c c c c c c c c c c c c$				20								
$ \begin{array}{ c c c c c c c c c c c c c c c c c c c$												
$ \begin{array}{ c c c c c c c c c c c c c c c c c c c$		-		1								
$ \begin{array}{ c c c c c c c c c c c c c c c c c c c$	87151	5		1	6	22	1	13	-	11	4	87
$ \begin{array}{ c c c c c c c c c c c c c c c c c c c$		1	11	-			-		-	-	-	
87176 5 189 1 34 13 28 5 4 22 3 304 87181 18 65 - 10 8 5 4 - 6 4 120 87184 36 52 - 8 5 1 9 - 5 - 116 87185 - 2 - - - - 1 - 3 37 5 - 16 87187 1 10 - - - 1 3 - 5 - 20 87190 9 74 - 6 1 3 1 2 21 1 118 87191 - 55 1 28 4 111 4 4 17 - 124 87192 4 128 - 7 15 8 2 7 19 <t< td=""><td></td><td>2</td><td></td><td>-</td><td>11</td><td>5</td><td>20</td><td>1</td><td>4</td><td>27</td><td>-</td><td></td></t<>		2		-	11	5	20	1	4	27	-	
$ \begin{array}{ c c c c c c c c c c c c c c c c c c c$	87158	-	-	-	-	-	-	-	-	-	-	-
$ \begin{array}{ c c c c c c c c c c c c c c c c c c c$	87176	5	189	1	34	13	28	5	4	22	3	304
$ \begin{array}{ c c c c c c c c c c c c c c c c c c c$	87181	18	65	-	10	8	5	4	-	6	4	120
$ \begin{array}{ c c c c c c c c c c c c c c c c c c c$	87184	36	52	-	8	5	1	9	-		-	116
$ \begin{array}{ c c c c c c c c c c c c c c c c c c c$	87185	-	2	-	-	-	-		-	1	-	3
87191 - 55 1 28 4 11 4 4 17 - 124 87192 4 128 - 7 15 8 2 7 19 3 193 87193 8 104 1 6 5 17 3 6 22 4 176 87194 - 82 - 13 4 19 1 4 21 2 146 87195 129 198 - 29 12 14 14 6 20 5 427 87195 129 198 - 29 12 14 14 6 20 5 427 87196 1 79 - 3 8 13 8 1 26 3 142 87197 4 115 - 17 9 9 - - 7 2 <td< td=""><td>87187</td><td>1</td><td>10</td><td>-</td><td>-</td><td>-</td><td>1</td><td>3</td><td>-</td><td>5</td><td>-</td><td>20</td></td<>	87187	1	10	-	-	-	1	3	-	5	-	20
87192 4 128 - 7 15 8 2 7 19 3 193 87193 8 104 1 6 5 17 3 6 22 4 176 87193 8 104 1 6 5 17 3 6 22 4 176 87194 - 82 - 13 4 19 1 4 21 2 146 87195 129 198 - 29 12 14 14 6 20 5 427 87196 1 79 - 3 8 13 8 1 26 3 142 87197 4 115 - 17 9 9 - - 7 2 163 87198 15 147 - 13 11 24 5 2 37 6 2	87190	9		-		-					1	
87193 8 104 1 6 5 17 3 6 22 4 176 87194 - 82 - 13 4 19 1 4 21 2 146 87195 129 198 - 29 12 14 14 6 20 5 427 87196 1 79 - 3 8 13 8 1 26 3 142 87197 4 115 - 17 9 9 - - 7 2 163 87198 15 147 - 13 11 24 5 2 37 6 260 87199 47 163 - 10 6 11 3 5 31 4 280	87191	-	55	1			11			17	-	124
87194 - 82 - 13 4 19 1 4 21 2 146 87195 129 198 - 29 12 14 14 6 20 5 427 87196 1 79 - 3 8 13 8 1 26 3 142 87196 1 79 - 3 8 13 8 1 26 3 142 87197 4 115 - 17 9 9 - - 7 2 163 87198 15 147 - 13 11 24 5 2 37 6 260 87199 47 163 - 10 6 11 3 5 31 4 280	87192	4	128	-		15	8		7	19	3	193
87195 129 198 - 29 12 14 14 6 20 5 427 87196 1 79 - 3 8 13 8 1 26 3 142 87197 4 115 - 17 9 9 - - 7 2 163 87198 15 147 - 13 11 24 5 2 37 6 260 87199 47 163 - 10 6 11 3 5 31 4 280	87193	8	104	1	6	5	17	3	6	22	4	176
87196 1 79 - 3 8 13 8 1 26 3 142 87197 4 115 - 17 9 9 - - 7 2 163 87198 15 147 - 13 11 24 5 2 37 6 260 87199 47 163 - 10 6 11 3 5 31 4 280	87194			-			19	1				
87197 4 115 - 17 9 9 - - 7 2 163 87198 15 147 - 13 11 24 5 2 37 6 260 87199 47 163 - 10 6 11 3 5 31 4 280	87195	129		-					6			427
87198 15 147 - 13 11 24 5 2 37 6 260 87199 47 163 - 10 6 11 3 5 31 4 280	87196	1	79	-			13	8	1			142
87199 47 163 - 10 6 11 3 5 31 4 280	87197		115	-	17		9	-	-			
	87198	15	147	-	13	11	24	5	2	37	6	260
Grand Total 9.046 77.205 242 7.200 6.675 9.072 6.616 2.401 4.024 9.046 425.647	87199	47	163	-	10	6	11	3	5	31	4	280
	Grand Total	8,946	77,305	342	7,320	6,675	8,073	6,515	2,494	14,931	2,916	135,517

C - Financial Assistance to Bernalillo County Patients by Service Type For the twelve months ended June 30, 2015

Includes inpatient and outpatient



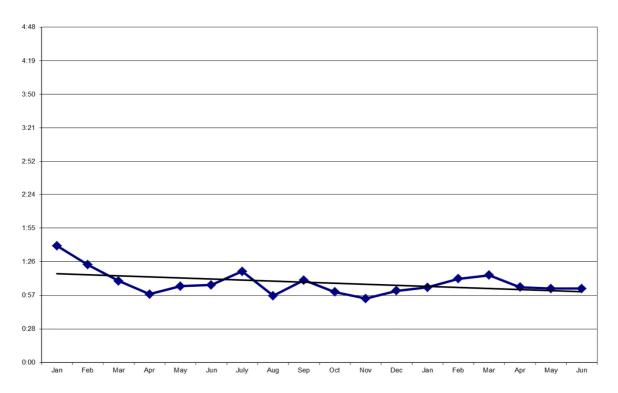
D - Primary Reason for Bernalillo County Indigent Resident Visits For the 18 months ended June30, 2015

Description	Count of Visits						Examples of Illnesses
	Q4 FY15	Q3 FY15		Q1 FY15	Q4 FY14		
Factors Influencing Health Status and Contact with Health Service		4544	4121	4002			Routine exam, follow up to surgery, child and infant wellness checks, monitoring therapeutic drug use
Mental Disorders	4,344	4160	2268	3836	2,869	4,644	Alcohol abuse, depression, post traumatic stress disorder
Diseases of Musculoskeletal and Connective Tissue	3,136	2363	2593	3579	2,364	4,164	Joint pain, back pain, pain in limb, arthritis
Signs, Symptoms and III-Defined Conditions	3,396	1514	3053	3417	3,274		Abdominal pain, chest pain, cough, headache, rash, shortness of breath
Endocrine, Nutritional, and Metabolic Diseases and Immunity Dis	2,457	2517	2391	3021	2,297	3,426	Diabetes, high blood cholesterol, diseases of thyroid
Diseases of Nervous System and Sense Organs	2,506	1548	1689	2423	1,881	3,042	Sleep Apnea, ear infection, carpal tunnel, diseases of the eye, migraine
Neoplasms (abnormal new growth of tissue)	1,748	1769	1504	2095	1,526	2,013	Cancer, benign growths
Diseases of Circulatory System	1775	1455	1844	2036	1,583	2,343	Hypertension, heart failure, etc.
Injury and Poisoning	1789	1352	1685	1979	1,509	2,274	Bone fractures, sprains, wounds, contusions (bruises)
Diseases of Genitourinary System	1652	1323	1186	1858	1,245	2,149	Urinary tract infection, kidney stones, kidney disease
Diseases of Respiratory System	1942	1197	970	1375	1,294	2,303	Sore throat, respiratory infection, sinusitis, asthma, pneumonia
Diseases of Digestive System	963	939	801	1337	992	1,741	Esophageal reflux, hernia, diseases of colon, diseases of liver
Complications of Pregnancy, Childbirth, and the Puerperium	903	589	570	967	726	1,107	
Diseases Skin and Subcutaneous Tissue	917	657	551	882	929	851	Psoriasis, cellulitis and abscess
Infectious and Parasitic Diseases	359	278	232	428	374	559	Hepatitis, viral infections
Diseases of Blood and Blood Forming Organs	179	127	171	209	173	309	Anemia, etc.
Congenital Anomalies	190	49	58	86	64	82	
Newborn (Perinatal)	121	82	37	47	91	46	
Other (prescription pick-up, etc.)	4938	2582	2897	3121	2,991	6,278	
Total Visits	41,153	29,045	28,621	36,698	29,283	46,965	5
Consists of indigent patients who provided a Bernalillo County zip code during their registration. Categories are based on CMS diagnosis codes.							
registration. Categories are based on CMS diagnosis codes.							



Emergency Room Wait Times for Bernalillo County Resident Visits (in hours) For the Eighteen months ended June 2015

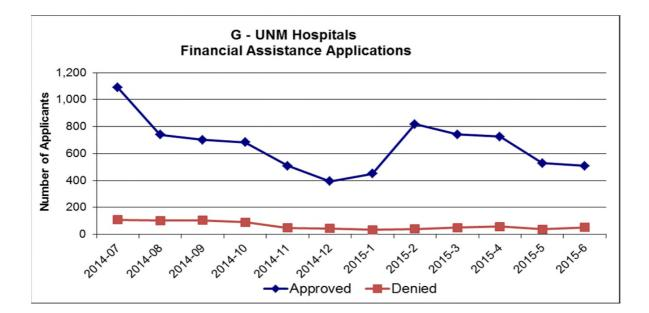
Emergency room wait times for Bernalillo County resident visits (in hours)



Page 14



For the twelve months ended June 30, 2015







UH Statistics FY14 and FY15 as of June 30, 2015

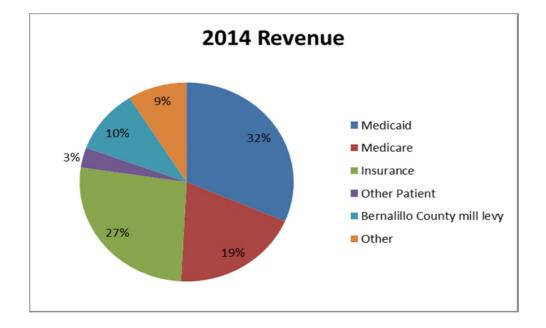
	FY15 Actual	FY14 Actual
Patient Days		
Adult	113,948	108,747
Pediatric	41,665	40,560
Newborn	4,899	5,266
Total Patient Days	160,512	154,573
Other Stats		
Clinic Visits	488,423	483,361
Emergency/Urgent Care	103,724	102,124
Operations	19,460	18,654
Births	2,979	3,161

Behavioral Statistics

FY14 and FY15 as of June 30, 2015

	FY15 Actual	FY14 Actual
Patient Days	24,126	22,041
Other Stats Outpatient visits Midlevel	40,681 93,871	36,307 90,397
Methadone & Buprenorphine	137,423	143,862

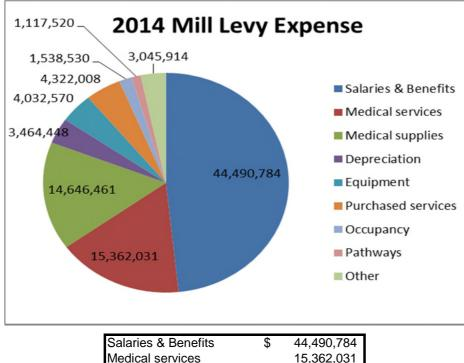




Medicaid	\$ 277,102,784
Medicare	170,512,208
Insurance	233,389,827
Other Patient	28,433,048
Bernalillo County mill levy	92,020,266
Other	79,023,916

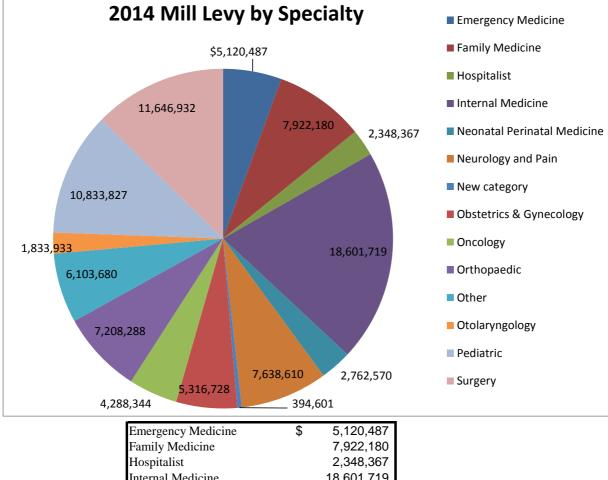






Salaries & Benefits	\$ 44,490,784
Medical services	15,362,031
Medical supplies	14,646,461
Depreciation	3,464,448
Equipment	4,032,570
Purchased services	4,322,008
Occupancy	1,538,530
Pathways	1,117,520
Other	3,045,914
Total Expense	\$ 92,020,266

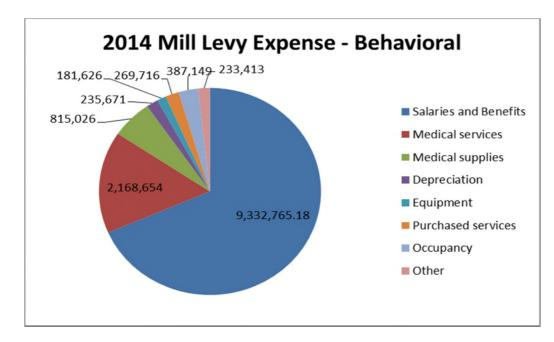
THE UNIVERSITY OF NEW MEXICO • HEALTH SCIENCES CENTER UNM HOSPITALS



Family Medicine	7,922,180
Hospitalist	2,348,367
Internal Medicine	18,601,719
Neonatal Perinatal Medicine	2,762,570
Neurology and Pain	7,638,610
New category	394,601
Obstetrics & Gynecology	5,316,728
Oncology	4,288,344
Orthopaedic	7,208,288
Other	6,103,680
Otolaryngology	1,833,933
Pediatric	10,833,827
Surgery	11,646,932
Total	\$ 92,020,266

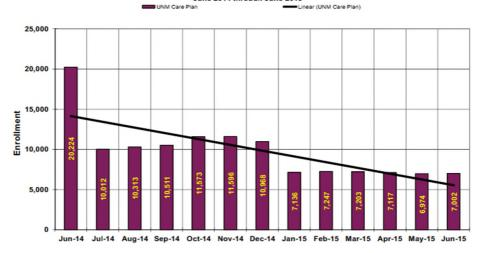




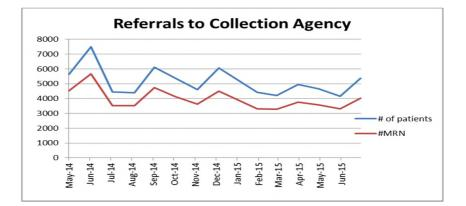


Salaries and Benefits	\$ 9,332,765
Medical services	2,168,654
Medical supplies	815,026
Depreciation	235,671
Equipment	181,626
Purchased services	269,716
Occupancy	387,149
Other	233,413
Total Expense	\$ 13,624,020





UNM Care Plan Monthly Enrollment June 2014 through June 2015





Payment Plans and Extended Business Office (EBO) June 2014 through June 2015

51	428	344	317	449	291	432	386	346	444	341	398	558
0 <u>20</u>	8,891	8,683	9,162	9,192	9,035	9,282	9,732	9,657	9,829	10,369		2,586
	-										020 8.891 8,683 9,162 9,192 9,035 9,282 9,732 9,657 9,829 10,369	01 347 317 231 010 211 020 8.891 8.683 9.162 9.192 9.035 9.282 9.732 9.657 9.829 10.369 1.755